# **Technical Data Sheet**



**UR5125 Polyurethane Resin** 

**PROVISIONAL TDS** 

UR5125 is a two-part polyurethane encapsulation resin which has primarily been developed for encapsulation of electrical components that require high temperature performance.

- Excellent high temperature performance; operating temperatures up to 150°C
- Excellent resistance to sea water and good chemical resistance
- Excellent adhesion to a wide range of substrates
- Good flexibility even at low temperatures

Cood nox.	sinty over at lew temperatures	
Approvals	RoHS Compliant (2015/863/EU):	Yes
Typical Properties	S	
Liquid Properties:	Base Material	Polyurethane
	Density Part A - Resin (g/ml)	0.93
	Density Part B - Hardener (g/ml)	1.22
	Part A Viscosity (mPa s @ 23°C)	3500
	Part B Viscosity (mPa s @ 23°C)	150
	Mixed System Viscosity (mPa s @ 23°C)	2400
	Mix Ratio (Weight)	2.50 : 1
	Mix Ratio (Volume)	3.27 : 1
	Usable Life (20°C)	20 mins
	Gel Time (23°C)	45 mins
	Cure Time (23°C)	24 hours
	Cure Time (60°C)	4 hours
	Colour Part A - Resin	Black
	Colour Part B - Hardener	Brown
	Storage Conditions	Dry Conditions: Above 15°C, Below 30°C
	Shelf Life	18 months
	Exotherm	<50°C
	Shrinkage	<1%
Cured System:	Cured Density (g/ml)	1.00
	Temperature Range (°C)	-60 to +150
	Max Temperature (°C) (Short Term 30 mins)	160
	Shore Hardness @ 25°C	A80
	Colour (Mixed System)	Black
	Flame Retardant	No
	Dielectric Strength (kV/mm)	18
	Volume Resistivity (Ω.cm)	10 <sup>12</sup>
	CTE	150 ppm/°C
	Water Absorption	<0.5%/<1.0%

## Copyright Electrolube 2013

All information is given in good faith but without warranty. Properties are given as a guide only and should not be taken as a specification.

Electrolube cannot be held responsible for the performance of its products within any application determined by the customer, who must satisfy themselves as to the suitability of the product.

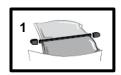
Ashby Park, Coalfield Way, Ashby de la Zouch, Leicestershire LE65 1JR T +44 (0)1530 419 600 F +44 (0)1530 416 640 BS EN ISO 9001:2008 Certificate No. FM 32082



# **Mixing Procedures**

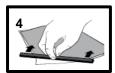
#### **Resin Packs**

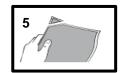
When in Resin pack form, the resin and hardener are mixed by removing the clip and moving the contents around inside the pack until thoroughly mixed. To remove the clip, remove both end caps, grip each end of the pack and pull apart gently. By using the removed clip, take special care to push unmixed material from the corners of the pack. Mixing normally takes from three to four minutes depending on the skill of the operator and the size of the pack. Both the resin and hardener are evacuated prior to packing so the system is ready for use immediately after mixing. The corner may be cut from the pack so that it may be used as a simple dispenser. There is also a YouTube video (Polyurethane Mixing Instructions) available on the Electrolube channel to show the mixing process.













# **Bulk Mixing**

When mixing, care must be taken to avoid the introduction of excessive amounts of air. Automatic mixing equipment is available which will not only mix both the resin and hardener accurately in the correct ratio but do this without introducing air. Containers of Part A (Resin) and Part B (Hardener) should be kept sealed at all times when not in use to prevent the ingress of moisture. Bulk material must be thoroughly mixed before use. Incomplete mixing or use of the wrong mix ratio will result in erratic or partial curing.

## **Additional Information**

Cleaning: It is far easier for machines & containers to be cleaned before the resin has been allowed

to cure. Electrolube's RRS is suitable for cleaning machines and containers and cured resin

may be slowly softened and removed by soaking in our RRS.

**Curing:** Do not heat cure large volumes immediately. Allow these to gel at room temperature and

post-cure at high temperature if required (refer to liquid properties for details). Small

volumes (250ml) may be heat cured immediately.

Storage: When storing under very cold conditions, the resin may crystallise. If this occurs, simply

warm (40°C) the container gently until all crystals have re-melted.

Health & Safety: Always refer to the Health & Safety data sheet before use. These can be downloaded

from www.electrolube.com

Revision 2: Mar 2019

### Copyright Electrolube 2013

All information is given in good faith but without warranty. Properties are given as a guide only and should not be taken as a specification.

Electrolube cannot be held responsible for the performance of its products within any application determined by the customer, who must satisfy themselves as to the suitability of the product.

Ashby Park, Coalfield Way, Ashby de la Zouch, Leicestershire LE65 1JR T+44 (0)1530 419 600 F+44 (0)1530 416 640 BS EN ISO 9001:2008 Certificate No. FM 32082