Encapsulation Resins

Technical Data Sheet



PROVISIONAL TDS

UR5639 Polyurethane Resin

UR5639 is a two-part, soft optically clear polyurethane resin ideal for use in protective applications. Due to a carefully selected blend of components an extremely durable medium viscosity system is achieved, which can be used for a wide variety of applications.

- Water white transparency; ideal for LED applications
- 2:1 mix ratio; allows ease of processing
- Does not contain IPDI; low hazard material
- High resistance to weather/UV; suitable for a range of environments

Approvals RoHS Compliant (2015/863/EU): Yes UL Approval: No

Density Part A - Resin (g/ml)

Typical Properties

Liquid Properties: Base Material Polyurethane

Density Part B - Hardener (g/ml) 1.16 Part A Viscosity (mPa s @ 23°C) 1690 Part A Viscosity (mPa s @ 35°C) 804 Part B Viscosity (mPa s @ 23°C) 700 Mixed System Viscosity (mPa s @ 23°C) 1300 Mix Ratio (Weight) 2:1 Mix Ratio (Volume) 2.38:1 Usable Life (20°C) ~25 mins Gel Time (23°C) ~34 mins Cure Time (23 °C) 24 hours Cure Time (60 °C) 4 hours Colour Part A - Resin Clear Colour Part B - Hardener Clear

Storage Conditions Dry Conditions: Above 5°C, Below 30°C

0.96

Shelf Life 12 months
Shrinkage < 1%

Copyright Electrolube 2013

All information is given in good faith but without warranty. Properties are given as a guide only and should not be taken as a specification.

Electrolube cannot be held responsible for the performance of its products within any application determined by the customer, who must satisfy themselves as to the suitability of the product.

Ashby Park, Coalfield Way, Ashby de la Zouch, Leicestershire LE65 1JR T +44 (0)1530 419 600 F +44 (0)1530 416 640 BS EN ISO 9001:2008 Certificate No. FM 32082





Refractive Index 1.487

Cured System: Thermal Conductivity (W/m.K) 0.30

Cured Density (g/ml) 1.03

Temperature Range (°C) -40 to +120

Max Temperature Range (Short Term (°C)/30 mins)
(Application and Geometry Dependent)+130Dielectric Strength (kV/mm)11Volume Resistivity (ohm-cm)1014Shore HardnessA55

Colour (Mixed System) Water White

Flame Retardancy
Loss Tangent @ 50 Hz
Permittivity @ 50 Hz
3.50

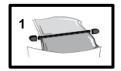
Comparative Tracking Index Not Measured

Water Absorption (9.7mm thick disk, 51mm diameter) 1.36% 10 days @ 20°C

Mixing Procedures

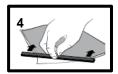
Resin Packs

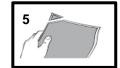
When in Resin pack form, the resin and hardener are mixed by removing the clip and moving the contents around inside the pack until thoroughly mixed. To remove the clip, remove both end caps, grip each end of the pack and pull apart gently. By using the removed clip, take special care to push unmixed material from the corners of the pack. Mixing normally takes from three to four minutes depending on the skill of the operator and the size of the pack. Both the resin and hardener are evacuated prior to packing so the system is ready for use immediately after mixing. The corner may be cut from the pack so that it may be used as a simple dispenser. There is also a YouTube video (Polyurethane Mixing Instructions) available on the Electrolube channel to show the mixing process.

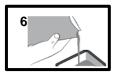












Copyright Electrolube 2013

All information is given in good faith but without warranty. Properties are given as a guide only and should not be taken as a specification.

Electrolube cannot be held responsible for the performance of its products within any application determined by the customer, who must satisfy themselves as to the suitability of the product.

Ashby Park, Coalfield Way, Ashby de la Zouch, Leicestershire LE65 1JR T +44 (0)1530 419 600 F +44 (0)1530 416 640 BS EN ISO 9001:2008 Certificate No. FM 32082





Bulk Mixing

When mixing, care must be taken to avoid the introduction of excessive amounts of air. Automatic mixing equipment is available which will not only mix both the resin and hardener accurately in the correct ratio but do this without introducing air. Containers of Part A (Resin) and Part B (Hardener) should be kept sealed at all times when not in use to prevent the ingress of moisture. Bulk material must be thoroughly mixed before use. Incomplete mixing or use of the wrong mix ratio will result in erratic or partial curing.

Additional Information

Cleaning: It is far easier for machines & containers to be cleaned before the resin has been allowed

to cure. Electrolube's RRS is suitable for cleaning machines and containers and cured resin

may be slowly softened and removed by soaking in our RRS.

Curing: Do not heat cure large volumes immediately. Allow these to gel at room temperature and

post-cure at high temperature if required (refer to liquid properties for details). The material is not suitable for thick sections above 50mm as the exotherm build up during cure will

create voids.

Storage: When storing under very cold conditions, the hardener may crystallise. If this occurs, simply

warm (40°C) the container gently until all crystals have re-melted.

Health & Safety: Always refer to the Health & Safety data sheet before use. These can be downloaded from

www.electrolube.com

Revision 3: Mar 2019